Overview of PROW Permits

Outdoor Display Area: \$75 annual permit

Displays must be kept free of graffiti and must not be a hazard to pedestrian traffic (see Illustration V-A for placement restrictions)

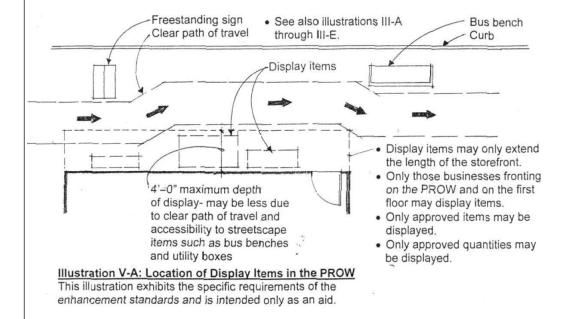
Proper displays that are safe and stable with no risk of overturning only; folding tables or cardboard boxes do not qualify

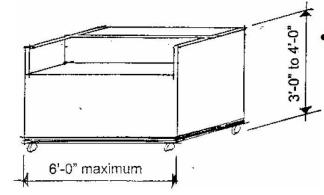
Allowed (some maximum quantity limits apply):

- -Books, magazines & musical instruments
- -Produce, baked goods & food in glass containers
- -Cut or live flowers & plants
- -Clothing & accessories (on mannequins/hangers NO RACKS)
- -Hand crafted products & goods
- -Artwork (paintings, photography, sculpture, frames, pottery
- -Sports equipment, bicycles & luggage
- -Wooden, metal or patio furniture (NO mattresses or sofas)
- -Leather goods & rugs
- -Pet accessories (excluding pet food)
- -Other merchandise similar in character, type or nature to those listed above with approval from NPMS

Not Allowed:

- -Alcohol, tobacco, cigarettes or smoking accessories
- -Upholstered items with a cumulative height/width/depth of 9+ ft
- -Shoes (except those displayed on mannequins or props)
- -Vending & dispensing equipment
- -Appliances & mattresses
- -Canned or prepackaged foods
- -Adult-oriented material
- -Auto-related merchandise
- -DVDs, CDs, videotapes, cassettes etc.
- -Computers, home or office electronics
- -Cameras and photographic equipment
- -Live animals & pet food
- -Pawned items
- -Weapons (guns, knives, fencing swords, antique pistols etc.)
- -Home cleaning products or personal care items





Bookcases and magazine racks must extend to within two inches of ground and have a two inch wide stripe of color that contrasts with the ground.

Illustration V-B: Book and Magazine Racks

This illustration exhibits the specific requirements of the enhancement standards and is intended only as an aid.

Freestanding Sign: \$50 annual permit

- Maximum footprint shall be 2'-0" x 3'-0" with a height between 3'-0" and 4'-0". Signs shall be designed to stand alone, with no more than two faces per sign
- Signs shall be placed in the PROW, but NOT within 2 feet of the curb, in the clear path of travel or in clear areas adjacent to street furniture
- Sign must be placed directly in front of the business it represents. No live advertising is allowed (character actors or staff holding promotional signage)
- Signs shall be brought inside when weather creates potentially hazardous conditions. No glass, breakable material or sharp edges

SALLY'S TV AND VCR REPAIR

MON-FRI 9 AM TO 6 PM SAT 9 AM TO 3 PM TWO-DAY SERVICE

SPECIAL FOR THIS WEEK: CLEAN YOUR DVD PLAYER FOR \$25.00

Illustration IV-A: Purpose

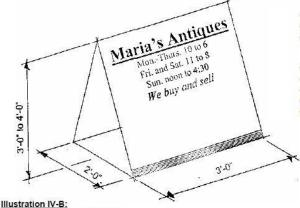
This illustration exhibits the specific requirements of the enhancement standards and is intended only as an aid.

- Identify the business, indicate it is open, and list its hours of operation
- · Show restaurant menus and daily specials
- Advertise sales, specials deals, and special services

PHIL'S DELI

OPEN M-F 7-3

TODAY'S SPECIALS:
CLAM CHOWDER \$2.00
BAR-B-Q BEEF
SANDWICH WITH SODA
AND CHIPS \$3.95



This illustration exhibits the specific requirements of the

enhancement standards and is intended only as an aid.

Size, Appearance, and Design

- · A-frame style.
- · Signboard to continue to the ground.
- The bottom 2" of the signboard shall be of a contrasting color to that of the ground.
- . Sign to be of professional quality.
- . Sign to be made of durable materials.
- · No sharp edges or comers.
- No paper signs.
- No balloons, windsocks, pinwheels, or other wind-activated items.

Outdoor Dining Area: \$150 annual permit

- -Sale and consumption of alcohol requires an <u>additional</u> City of San Diego Sidewalk Café Permit
- -Tables and chairs must be in good condition and made of sturdy materials. Umbrellas shall be fire-treated
- -Permanent lighting may be added in compliance with City code lighting must attach to building
- -Hours of operation are not to exceed those of the primary use
- -May use all of the area in the PROW adjacent to the business except the area required for a clear path for travel or access to street furniture/utility boxes or areas within 2 feet of the curb

(Exception: PROW area within 2 feet of curb may be used if parking is head-on rather than parallel)

*Requires submittal of 2 copies of scale drawings of usage boundaries, property lines, existing obstructions, etc.

